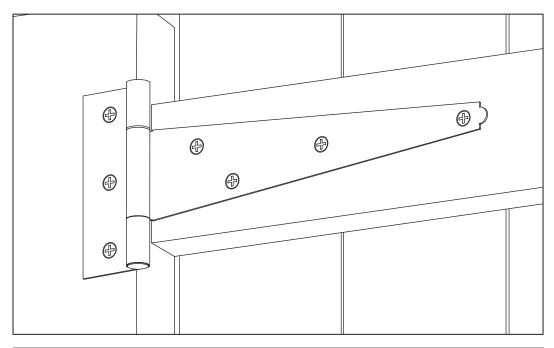
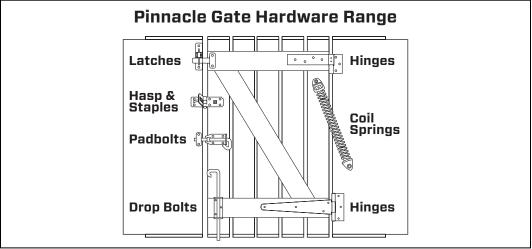
^{200mm} **Tee Hinge**

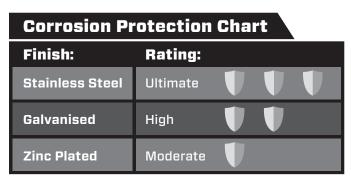
Tools required: Pencil, No.2 Phillips screwdriver, drill and drill bit.

Installation instructions:

- **1.** Place hinge in desired location against the post and gate and mark screw locations.
- **2.** Drill appropriate size pilot holes and fasten with screws.







Suitable for model no: GHSO61.

