SECTOR PANEL FENCING



O Sound O Simple 😈 Fast







AVAILABLE IN FIVE STYLES AND TWO NEW COLOURS:



BORDERLINE















Two Pre-Primed Ready **To Paint Options**



New Zealand's most adaptable fencing system

SECTOR Fencing is a simple, modular, easy-to-build fencing system, which can also be customised to add a stylish look to complement the features of any home.



Anyone with basic handyman skills could construct an attractive and durable fence which will add value and privacy to your property. Simply install the posts, slide in your choice of panels and with a few finishing touches, you're done.





The system is totally flexible and adaptable. All panels are compatible and can be combined in whichever configuration you require to protect and complement your property.

COLOURED STEEL GATE

BORDERLINE

FRONTIER

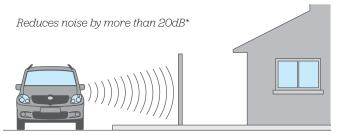


Why choose SECTOR?

Strong, versatile, easy to install and built to last. With great sound barrier qualities and a choice of options to add value to your investment.

Sound

The composite wall panels laminated with fibre cement board in the **Blockade** range have highly effective noise reduction properties. With a 20+dB audible reduction in traffic and general neighbourhood noise, this fencing system is ideal if minimising roadside noise is a priority.



*Applies to Blockade only



Featuring simple DIY installation methods, the entire SECTOR Fencing range is popular with homeowners wishing to install their own fence. Measure the length of fencing required and a simple calculation will allow you to order the correct number of panels and posts. Once the postholes have been dug and posts inserted, the standard length panels can be quickly slotted into place.

Of course, we are here to help with any questions you have, or if you need an accredited installer. Just call us on

0800 235 2473

Fast

For most residential properties, the entire fence can be installed within a day. Utilising the cleverly designed modular system and simple installation method, you too can have that designer 'wow' look overnight and make your neighbours jealous.



Stunning and adaptable

SECTOR Blockade panel sections are designed to be painted using standard exterior acrylic paint finishes or textured coatings, allowing you to match your fence to the colour of your home.

By including decorative slats, the **Styleline** panel system creates a stylish and customised look to complement the features of any home. Opt for slats with **Borderline** sheeting sections for a cost-effective solution, or use **Breezeline** to enclose and protect private areas. Any combination will add the finishing touch to your new boundary investment.

Made in New Zealand

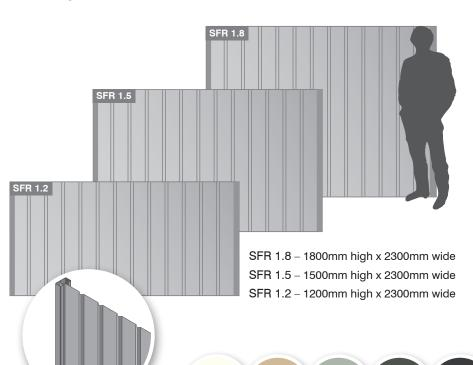
Made in New Zealand from high quality components, the system offers a strong and durable boundary solution in any climate.





FRONTIER

Strong and durable coloured steel sections





Colours: Post and insert colours can be combined. Colours must be specified on ordering.

Ironsand

Each FRONTIER panel includes:







2 x half posts



Titania

Desertsand

2 x support brackets



Gull Grey

Slate Grey

Grey Friars

Anti-rattle top rail



Assembly required all fixings are supplied.

Flax

Karaka

Ebony



BORDERLINE

Durable coloured steel sections with rail trim



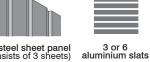


Colours: Post and insert colours can be combined. Colours must be specified on ordering.

Ironsand

Each BORDERLINE panel includes:









Gull Grey



fit post cap

Slate Grey



Grey Friars



Assembly required all fixings are supplied.

Karaka

Ebony

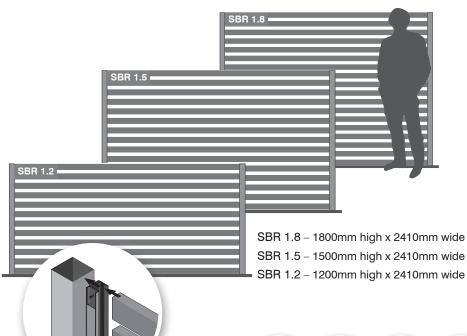
2 x half posts 2 x support brackets

Anti-rattle top rail



BREEZELINE

Secure with that open feeling



In addition to the SBR 1.8, SBR 1.5 and SBR 1.2 panel kits, we can also supply Breezeline components individually:



Slat channel cover (sold per metre) **BSLCHCC**









Colours: Post and insert colours can be combined. Colours must be specified on ordering.

Each BREEZELINE panel includes:

SLATS - 85mm x 25mm





2 x Slat mounting channel



1 x 60mm x 60mm in-ground post



60mm x 60mm post cap

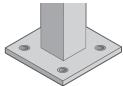
Optional extras:



60mm x 60mm flanged post



90mm x 90mm in-ground post



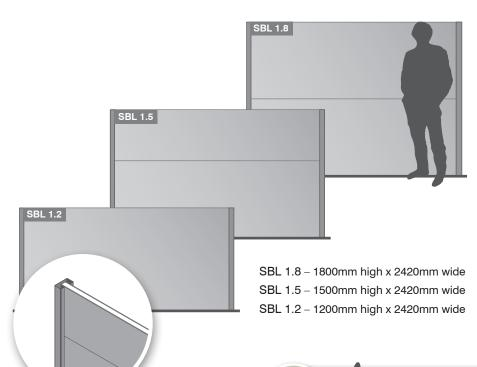
90mm x 90mm flanged post

Assembly required all fixings are supplied.



BLOCKADE

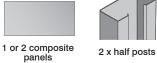
Brilliant acoustic sound blocking





Each BLOCKADE panel includes:







2 x support brackets







paint system.



Ready to be painted with any good-quality, exterior, self-priming

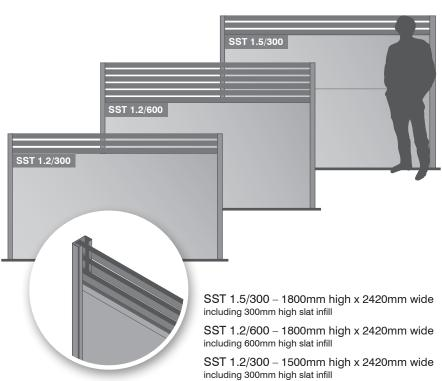


Assembly required all fixings are supplied.



STYLELINE

Privacy and sound blocking with some airflow







Ready to be painted with any good-quality, exterior, self-priming paint system.

Each STYLELINE panel includes:







aluminium slats

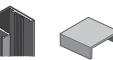




brackets



1 x joining profile 2 x Slat (for 1.8 with 300mm mounting channel infill)



External flush fit post cap



Assembly required all fixings are supplied.




Code: ECSG O SLAT GATE You can cut down the channels and the

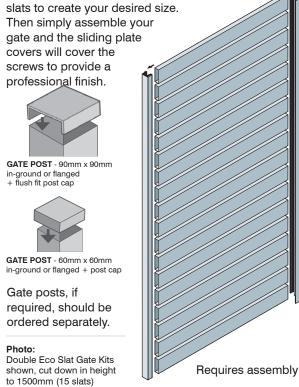
Introducing our new, economical, cut-to-size, kitset slat gate (maximum size 1800mm high x 1000mm wide).

Supplied in kit form as two 1800mm high channels, 18 x 1000mm wide slats (85mm x 25mm), high quality stainless steel hinges and a lockable latch.



Colours: Gate kit and post colours can be combined. Colours must be specified on ordering.

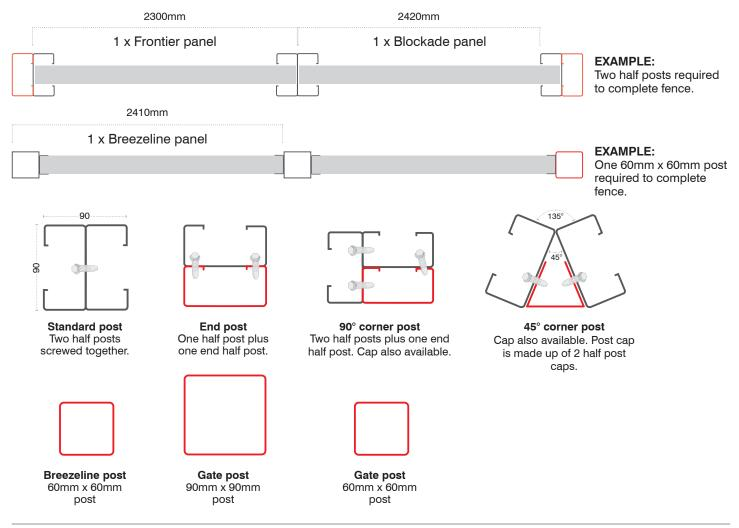




POST CONFIGURATIONS

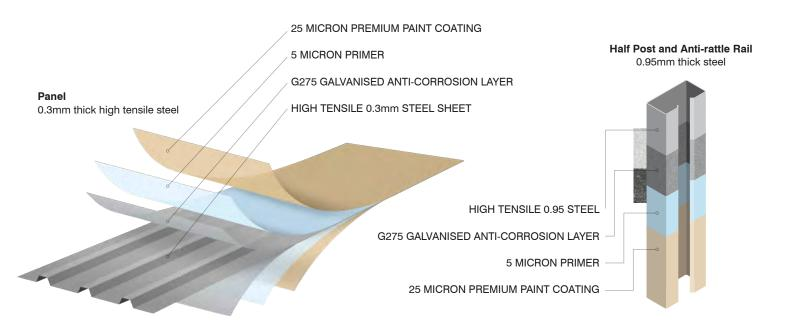
Below are the different configurations for the sector posts.

Each panel comes with two 90mm x 45mm half posts or one 60mm x 60mm post (Breezeline), so you only need to order the additional elements in red to achieve your desired configurations.



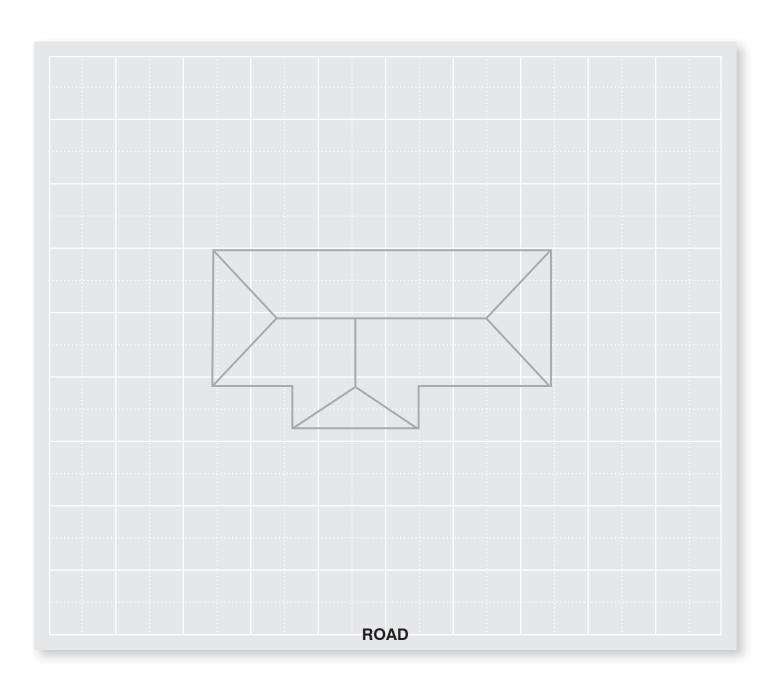
SECTOR FEATURES

Our 0.3mm high tensile sheet steel (0.95mm for posts and rails) is thicker than that of many of our competitors, and receives three generous coatings, on both sides, to ensure maximum protection from corrosion.

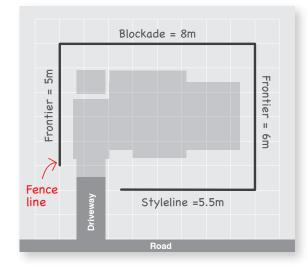


Ordering information





Sample sketch



Notes	



Order form SEC



YOUR DETAILS	RETAILER DETAILS
Name	Retailer name
Address	Store signature
Phone Mobile	
Email	
Signature	

PANELS							
Code	Leng (m)		Panel width (m)		Panels required (round up to nearest full panel)	Panel colour	Post colour (2 half posts per panel)
SFR 1.8	5	÷	2.3	=	3	Ebony	Gull Grey
SST 1.5/30	9	÷	2.42	=	4	-	Ironsand

Code	Length (m)	Panel width (m)		Panels required (round up to nearest full panel)	Panel colour	Post colour (2 half posts per panel)
		÷	=			
		÷	=			
		÷	=			
		÷	=			
		÷	=			
		÷	=			

GATES & ECO SLAT GATE KITS EXTRA POSTS & GATE POSTS

Code	No. required	Colour

Post type	No. req.	No. of caps	Colour





