



# KITCHEN COLLECTION

# ABEYAUSTRALIA

ABEY AUSTRALIA IS AN AUSTRALIAN-BASED FAMILY BUSINESS WITH MORE THAN 60 YEARS' EXPERIENCE. FOR 25 YEARS, ABEY HAS BEEN RECOGNISED AS ONE OF THE LEADERS IN THE AUSTRALIAN KITCHEN AND BATHROOM INDUSTRY, MANUFACTURING AND DISTRIBUTING MORE THAN 3500 PRODUCTS THROUGHOUT AUSTRALASIA. THE ABEY RANGE FOCUSES ON INNOVATIVE SOLUTIONS, EFFICIENT TECHNOLOGIES

AND PRACTICES, AND OUTSTANDING DESIGN. IN RECENT YEARS, ABEY HAS BECOME THE COMPANY OF FIRST-CALL FOR THE BEST EUROPEAN DESIGN AND INNOVATION IN THE AUSTRALASIAN KITCHEN AND BATHROOM MARKET.









01 02 63

 $\odot$ 

OPTIONAL ACCESSORIES (SEE PG 72)

C

03 44 01 54

### SCHOCKCOLLECTION

SCHOCK was established in 1924 and took the world by storm with the creation of the first granite sink in 1979, which to this day continues to be manufactured in Germany. The quality German engineered sinkware has been created using state-of-the art composite Nanogranite<sup>®</sup> materials.

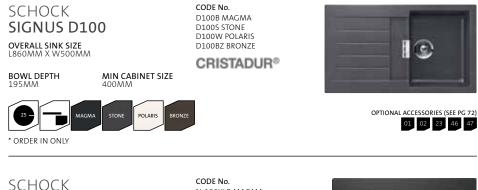
CRISTALITEO<sup>®</sup>

**CRISTADUR®** 

It offers exceptional strength and durability, stain resistance and inert, antibacterial properties. The SCHOCK range includes 90 patents and over 200 sink models, in various colours and finishes. You can expect the material technology to be impact and stain resistant, heat resistant, food safe and also offer a dirt repellent effect. SCHOCK sinks are created to last and to leave the surface free of odour.









BOWL DEPTH MIN CABINET SIZE S 130MM | L 200MM 600MM

**SOHO N150** OVERALL SINK SIZE

SCHOCK

CODE No. N150B MAGMA N150S STONE N150W POLARIS N150BZ BRONZE

**CRISTADUR®** 

The information within this Kitchen Collection is current as of September 2019. For up-to-date information, please visit abev.com.au



OPTIONAL ACCESSORIES (SEE PG 72)

03 44 55















600MM

MIN CABINET SIZE

BOWL DEPTH 200MM

L550MM X W430MM

OVERALL SINK SIZE

SCHOCK **SOHO N120** 

CODE No. N120B MAGMA N120S STONE N120W POLARIS N120BZ BRONZE

**CRISTADUR®** 



**CRISTADUR®** MIN CABINET SIZE

N100SB MAGMA N100SS STONE N100SW POLARIS N100SBZ BRONZE

CODE No.

500MM

MAGMA







900MM







MIN CABINET SIZE BOWL DEPTH







































SCHOCK

195MM

OVERALL SINK SIZE L790MM X W454MM

SOHO N100S

OVERALL SINK SIZE

BOWL DEPTH

200MM

L450MM X W430MM

SIGNUS N-100XLY



SIGNUS N-100XL OVERALL SINK SIZE

MIN CABINET SIZE

N-100XLB MAGMA N-100XLS STONE N-100XLW POLARIS N-100XLBZ BRONZE **CRISTADUR®** 





BOWL DEPTH





The information within this Kitchen Collection is current as of September 2019. For up-to-date information, please visit abev.com.au





### SCHOCK HORIZONT N200

OVERALL SINK SIZE L860MM X W500MM

BOWL DEPTH 195MM | 195MM









OPTIONAL ACCESSORIES (SEE PG 72)

01 03 37 48 49

### SCHOCK HORIZONT N200U

OVERALL SINK SIZE L860MM X W442MM

BOWL DEPTH 195MM | 195MM



N200UBZ BRONZE **CRISTADUR®** 

CODE No.

N200UB MAGMA

N200UW POLARIS

N200US STONE

CODE No.

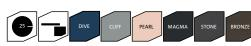
N200B MAGMA

N200BZ BRONZE

**CRISTADUR®** 

N200S STONE N200W POLARIS





MIN CABINET SIZE 500MM

OVERALL SINK SIZE

MIN CABINET SIZE

MAGMA

800MM

PEARL

SCHOCK

BOWL DEPTH

SCHOCK

BOWL DEPTH

200MM

200MM

OVERALL SINK SIZE L1160MM X W510MM

WEMBLEY WD200

WEMBLEY WD100

CODE No. WD100MD DIVE WD100MC CLIFF WD100MP PEARL WD100B MAGMA WD100S STONE WD100BZ BRONZE

CODE No.

WD200MC CLIFF

WD200MP PEARL

WD200B MAGMA

**CRISTADUR®** 

WD200S STONE WD200BZ BRONZE



The information within this Kitchen Collection is current as of September 2019. For up-to-date information, please visit abey.com.au



0

0

OPTIONAL ACCESSORIES (SEE PG 72)

01 23



OPTIONAL ACCESSORIES (SEE PG 72)











SCHOCK FORMHAUS FD100

OVERALL SINK SIZE

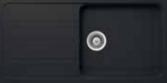
BOWL DEPTH 190MM MIN CABINET SIZE 400MM



CODE No. FD-100LB ONYX FD-100LW ALPINA

CRISTALITE C<sup>®</sup>





OPTIONAL ACCESSORIES (SEE PG 72) 01 23



OVERALL SINK SIZE

**BOWL DEPTH** 190MM | 190MM



CODE No. FD-200LB ONYX FD-200LW ALPINA





OPTIONAL ACCESSORIES (SEE PG 72) 01 23



**CRISTALITE**<sup>©®</sup>





OVERALL SINK SIZE L1160MM X W500MM

BOWL DEPTH 200MM | 200MM



800MM

MIN CABINET SIZE



0

0 .



L860MM X W500MM

BOWL DEPTH

200MM

TD100B ONYX TD100W ALPINA TD100C CONCRETE TD100CR CROMA

CODE No.

CODE No.

TN200B ONYX

TN200W ALPINA TN200C CONCRETE

TN200CR CROMA

CRISTALITE C<sup>®</sup>

CODE No. TD200B ONYX

TD200W ALPINA TD200C CONCRETE

TD200CR CROMA CRISTALITE C<sup>®</sup>

CRISTALITE MIN CABINET SIZE



400MM



OPTIONAL ACCESSORIES (SEE PG 72) 23 01 50 02



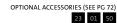
OVERALL SINK SIZE L860MM X W500MM

BOWL DEPTH 200MM | 200MM



MIN CABINET SIZE







SCHOCK EURO ER100

OVERALL SINK SIZE

435MM ROUND

BOWL DEPTH 200MM



ER-100B ONYX ER-100W ALPINA ER-100C CONCRETE





CRISTALITE C<sup>®</sup>



MIN CABINET SIZE 500MM



SCHOCK VIRTUS VN100XL

OVERALL SINK SIZE L838MM X W530MM

BOWL DEPTH 240MM





CODE No. VN-100XLB ONYX VN-100XLW ALPINA VN-100XLC CONCRETE VN-100XLCR CROMA

CRISTALITE



OPTIONAL ACCESSORIES (SEE PG 72) 01 02 63



#### WHAT IS THE DIFFERENCE BETWEEN CRISTADUR AND CRISTALITE?

Our patented premium material CRISTADUR® boasts a lovely silky texture and feel, with intensely shimmering colours and the easy-care dirt repellent effects, CRISTADUR<sup>®</sup> models can be further enhanced with many premium features (such as matching trim) and have won numerous awards.

CRISTALITE<sup>®</sup> has a slightly rough, stoney surface finish and comes in many fashionable shades. It is the classic SCHOCK sink boasting a tough and easy-to-clean finish, The on-trend material not only looks great, it's also attractely priced.



#### CRISTALITEO<sup>®</sup>

- Stoney, slightly rough finish
- On-trend material . available in many fashionable, natural-looking shades
- Robust sink, . beautiful in appearance

### **CRISTADUR®**

- Patented premium finish with silky texture and intense colours
- Dirt-repellent effect makes it extremely easy to clean
- Flushmounted installation and various premium features available

S

## CHAMBORDCOLLECTION

Over the course of history, France has become synonymous with rich culture and strong heritage which is embodied through the spirit of **Chambord**. The desire for beautiful French craftsmanship is expressed through each product, from design to manufacturing and from raw materials to the finished product. Chambord have been using the same techniques, precision and pride since 1896. Bringing their product into your kitchen, you are bringing a piece of history and prestige.

These kitchen sinks are easy to clean, insensitive to temperature and effortlessly hygienic. Chambord sinks are statement as well as an object of utility at home in the grandest of kitchens.



CHAMBORD PHILIPPE II FIRECLAY (PHILLIPE-2W) WITH ARMANDO VICARIO SINGLE LEVER MIXER (2050BN)





CODE No. PHILIPPE-2BGR

CODE No.

PHILLIPE-2W

OVERALL SINK SIZE L762MM X W460MM

BOWL DEPTH 250MM





CHAMBORD PHILIPPE II FIRECLAY

OVERALL SINK SIZE L762MM X W460MM

BOWL DEPTH 250MM



### NEW

CHAMBORD PHILIPPE II FIRECLAY CODE No. PHILIPPE-2B



BOWL DEPTH 250MM









### DECORATED CHAMBORD HENRI

Intricately detailed and extremely elegant, our decorated HENRI range of Chambord sinks are the product of generations of tradition. Each of the three designs showcase the beauty and luxury of French Farmhouse design. Delicately hand-made in Europe, each piece is also made to order with a leadtime of 18 weeks. When you choose a decorated sink, you will also receive a certificate of authenticity on the quality and uniqueness of each piece.










PROVENCE









CERAMIC WHITE CODE No. HENRI-2W



BOWL DEPTH 220MM | 220MM

OVERALL SINK SIZE

CODE No. HENRI-3W









CHAMBORD HENRI-1W

CODE No. HENRI-1W





OPTIONAL ACCESSORIES (SEE PG 72) 01







CERAMIC

WHITE

CHAMBORD HENRI-3W WITH ARMANDO VICARIO PROVINCIAL SINGLE LEVER KITCHEN MIXER (400674BN)

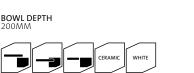






CODE No.

LOUIS-3W





CODE No.

CLOTAIRE-2W

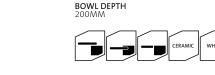


TAPHOLE CAN BE DRILLED

NEW



0



CHAMBORD

**CLOTAIRE II\*** 

OVERALL SINK SIZE

CHAMBORD

**CLOTAIRE I\*** OVERALL SINK SIZE

CLOTAIRE-1W

CHAMBORD

LOUIS-3W

**OVERALL SINK SIZE** 

OPTIONAL ACCESSORIES (SEE PG 72)

OPTIONAL ACCESSORIES (SEE PG 72) 10 02 41 63

**OPTIONAL ACCESSORIES (SEE PG 72)** 10 02 41 63

10 02 41 63

### BARAZZACOLLECTION

Based in Santa Lucia di Piave in Northern Italy, Barazza has over 40 years experience in producing sinkware and appliances that give you the freedom to be creative with your cooking space. Synonymous with high performance and advanced design, Barazza will always produce high-quality Stainless Steel worktops, sinks and appliances, all of which are designed and manufactured in Italy.





#### NEW

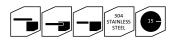
BARAZZA R15

CODE No. 1X1840I

OVERALL SINK SIZE L220MM X W440MM

BOWL DEPTH 140MM

MIN CABINET SIZE 300MM



NEW

BARAZZA R15

CODE No. 1X3440I

MIN CABINET SIZE

400MM

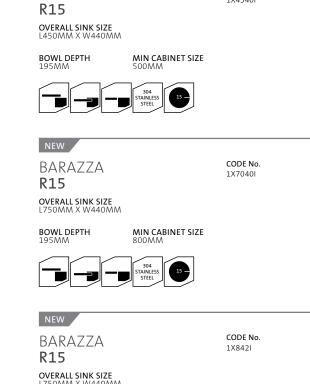
OVERALL SINK SIZE L340MM X W440MM

BOWL DEPTH 195MM





OPTIONAL ACCESSORIES (SEE PG 72) 10 02 41 63





NEW

BARAZZA

BOWL DEPTH MIN CABINET SIZE







MIN CABINET SIZE

800MM

304

STEE



BARAZZA R15

OVERALL SINK SIZE

S 140MM | L 200MM

BOWL DEPTH

NEW

CODE No. 1X752IL 1X752IR

CODE No.

1X4540I





OPTIONAL ACCESSORIES (SEE PG 72)



CODE No.

AFS400D



BOWL DEPTH MIN CABINET SIZE 215MM | 215MM 900MM

OVERALL SINK SIZE L885MM X W455MM

BARAZZA CUBO 400D

22

BARAZZA | ABEY KITCHEN COLLECTION





OPTIONAL ACCESSORIES (SEE PG 72)

02 11 24 40 41 63





BOWL DEPTH MIN CABINET SIZE 215MM 500MM

OVERALL SINK SIZE L395MM X W455MM

BARAZZA **CUBO 340** 

CODE No. AFS340



BOWL DEPTH 215MM

OVERALL SINK SIZE L455MM X W455MM

BARAZZA **CUBO 400**  CODE No. AFS400



BOWL DEPTH 215MM

OVERALL SINK SIZE

BARAZZA **CUBO 500** 

CODE No. AFS500



BOWL DEPTH S 170MM | L 215MM MIN CABINET SIZE 700MM

**CUBO 170D** OVERALL SINK SIZE

BARAZZA

CODE No. AFS170D



OPTIONAL ACCESSORIES (SEE PG 72)

02 24 40 41 63

OPTIONAL ACCESSORIES (SEE PG 72)





MIN CABINET SIZE













### BARAZZA LAB 90

CODE No. 1LLB90

CODE No.

1LLB60



OVERALL SINK SIZE L860MM X W510MM

BOWL DEPTH

900MM















BARAZZA

OVERALL SINK SIZE L570MM X W510MM

LAB 60

BOWL DEPTH

248MM





MIN CABINET SIZE

600MM

304 INLESS

STEEL









BARAZZA

**EASY 100** 

OVERALL SINK SIZE L860MM X W500MM

BOWL DEPTH MIN CABINET SIZE



304 AINLESS STEEL

CODE No. EASY100L EASY100R

bowl positioning.

NOTE

L Indicates left R Indicates right bowl positioning.



OPTIONAL ACCESSORIES (SEE PG 72)









BARAZZA

OVERALL SINK SIZE L860MM X W500MM

EASY 2

BOWL DEPTH

900MM



215MM | 215MM













MIN CABINET SIZE

CODE No. EASY1

CODE No. EASY2

OVERALL SINK SIZE L860MM X W500MM

BOWL DEPTH 215MM



BARAZZA

**EASY 200** 

OVERALL SINK SIZE

MIN CABINET SIZE

EASY200R NOTE L Indicates left bowl positioning.

R Indicates right

bowl positioning.

CODE No.

EASY200L



















### BARAZZA MOOD 1LMD91

OVERALL SINK SIZE L860MM X W510MM

BOWL DEPTH

304 TAINLESS STEEL

CODE No. 1LMD91L 1LMD91R

NOTE L Indicates left bowl positioning. R Indicates right bowl positioning.





BARAZZA B FAST 100

OVERALL SINK SIZE L860MM X W500MM

BOWL DEPTH MIN CABINET SIZE 210MM 400MM

304 STAINLESS STEEL

BF100L BF100R NOTE

CODE No.

L Indicates left bowl positioning. R Indicates right bowl positioning.



OPTIONAL ACCESSORIES (SEE PG 72)

BARAZZA MOOD 1LMD12

OVERALL SINK SIZE L1160MM X W510MM

BOWL DEPTH 200MM | 200MM

NOTE MIN CABINET SIZE



BARAZZA B FAST 200

OVERALL SINK SIZE

BOWL DEPTH MIN CABINET SIZE

210MM | 210MM 800MM 304

CODE No. BF200L BF200R

NOTE L Indicates left bowl positioning. R Indicates right bowl positioning.



OPTIONAL ACCESSORIES (SEE PG 72) 16 23



1LMD12R

MIN CABINET SIZE

600MM

900MM

L Indicates left bowl positioning. R Indicates right bowl positioning.

CODE No.

1LMD12L



The information within this Kitchen Collection is current as of September 2019. For up-to-date information, please visit abey.com.au



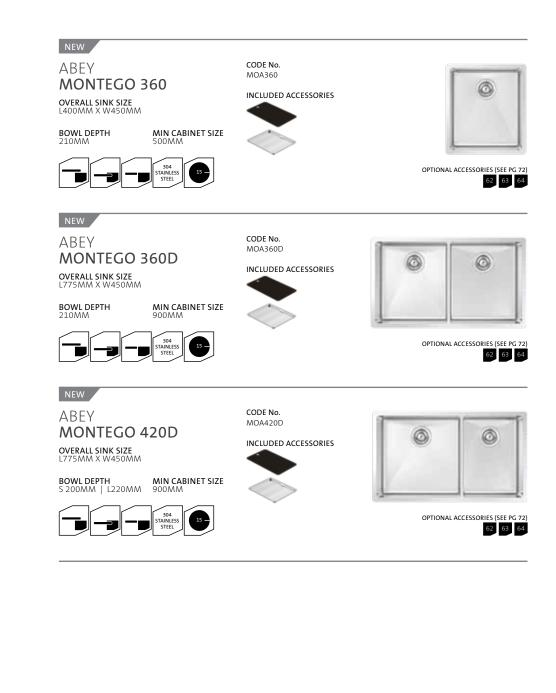


### ABEYCOLLECTION

Designed and manufactured to the world's highest quality specifications, the **Abey** Kitchen Collection offers inspirational, stylish and timeless products, and brings the latest in design and technology to Australia from around the world.

The Abey range is a result of consistent and on-going product development with a focus on innovation and quality. Part of our offering is the largest range of kitchen sinkware and tapware in Australia.







BOWL DEPTH MIN CABINET SIZE S 160MM | L 210MM 800MM

OVERALL SINK SIZE L769MM X W440MM







OPTIONAL ACCESSORIES (SEE PG 72)

02 07 10 32 45 63





BOWL DEPTH MIN CABINET SIZE 500MM

OVERALL SINK SIZE L380MM X W440MM

200MM

ABEY LUCIA 100







OPTIONAL ACCESSORIES (SEE PG 72)

02 07 10 32 45 63

OPTIONAL ACCESSORIES (SEE PG 72) 02 07 10 32 45 63



BOWL DEPTH MIN CABINET SIZE 210MM

OVERALL SINK SIZE

ABEY LUCIA 130

CODE No. INCLUDED LUA130 ACCESSORIES






BOWL DEPTH S 160MM | L 200MM MIN CABINET SIZE 700MM

OVERALL SINK SIZE L608MM X W440MM

ABEY LUCIA 190\*



INCLUDED

ACCESSORIES



OPTIONAL ACCESSORIES (SEE PG 72) 02 07 10 32 45 63

OPTIONAL ACCESSORIES (SEE PG 72) 02 07 10 32 45 63



MIN CABINET SIZE BOWL DEPTH 200MM | 200MM 800MM

ABEY LUCIA 200\* OVERALL SINK SIZE L724MM X W440MM

CODE No. INCLUDED LUA200 ACCESSORIES

CODE No.

LUA190

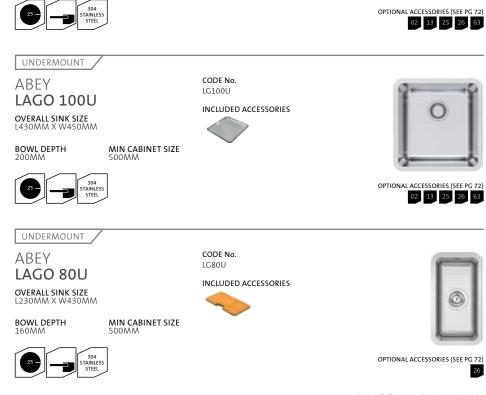




OPTIONAL ACCESSORIES (SEE PG 72) 02 13 25 26 63

26





CODE No. LG180U

CODE No. LG120U

INCLUDED ACCESSORIES

MIN CABINET SIZE

MIN CABINET SIZE

700MM

INCLUDED ACCESSORIES

UNDERMOUNT

LAGO 180U\*

OVERALL SINK SIZE L660MM X W450MM

S 160MM | L 200MM

UNDERMOUNT

LAGO 120U

OVERALL SINK SIZE L480MM X W450MM

BOWL DEPTH 210MM

ABEY

BOWL DEPTH

ABEY

\* Sink & Tapware Package available

STEEL

MIN CABINET SIZE

900MM

ABEY

LAGO 200U\*

OVERALL SINK SIZE L840MM X W450MM

BOWL DEPTH

200MM | 200MM

The information within this Kitchen Collection is current as of September 2019. For up-to-date information, please visit abey.com.au

CODE No.

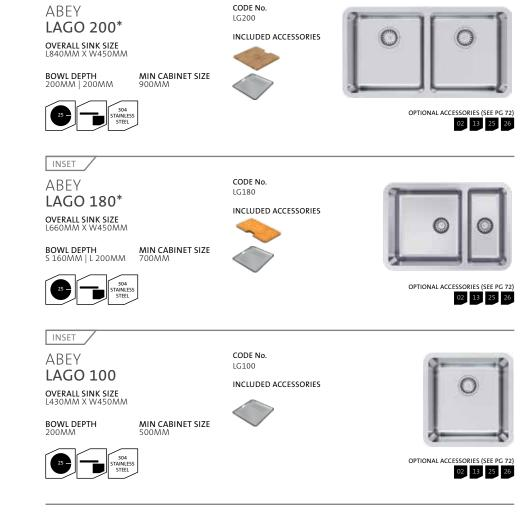
INCLUDED ACCESSORIES

OPTIONAL ACCESSORIES (SEE PG 72) 02 13 25 26 63

LG200U

\* Sink & Tapware Package available The information within this Kitchen Collection is current as of September 2019. For up-to-date information, please visit abey.com.au INSET





Designed and manufactured to the world's highest quality specifications, Abey's Kitchen Collection offers inspirational, stylish and timeless products, and brings the latest in design and technology to Australia from around the world. Our range is a result of consistent and on-going product development with a focus on innovation and quality. Part of our offering is the largest range of kitchen sinkware and tapware in Australia.

\* Sink & Tapware Package available The information within this Kitchen Collection is current as of September 2019. For up-to-date information, please visit abey.com.au



MIN CABINET SIZE

**BOWL DEPTH** 

OVERALL SINK SIZE L406MM X W466MM

ABEY NUQUEEN THE HAWKSBURY

CODE No. INCLUDED Q100 ACCESSORIES



OPTIONAL ACCESSORIES (SEE PG 72)

01 08 28 29

OPTIONAL ACCESSORIES (SEE PG 72)

01 08 28 29



BOWL DEPTH MIN CABINET SIZE S 180MM | L 200MM 800MM

OVERALL SINK SIZE L696MM X W475MM

NUQUEEN THE BRISBANE\*

CODE No. Q180

INCLUDED ACCESSORIES





OPTIONAL ACCESSORIES (SEE PG 72) 01 08 28 29



BOWL DEPTH MIN CABINET SIZE 200MM | 200MM 900MM

OVERALL SINK SIZE

INSET

INSET

ABEY

INSET

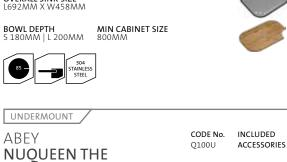
ABEY CODE No. Q200 NUQUEEN THE DAINTREE\*

INCLUDED

ACCESSORIES







MIN CABINET SIZE

500MM

304

TAINI ESS STEEL



HAWKSBURY

OVERALL SINK SIZE L408MM X W458MM

BOWL DEPTH

200MM

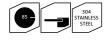
BOWL DEPTH

OVERALL SINK SIZE L692MM X W458MM

**NUQUEEN THE BRISBANE\*** 

CODE No. Q180U

UNDERMOUNT ABEY



BOWL DEPTH MIN CABINET SIZE 190MM | 190MM 900MM

OVERALL SINK SIZE L794MM X W457MM

ABEY NUQUEEN THE DAINTREE

CODE No. INCLUDED Q200U ACCESSORIES

INCLUDED

ACCESSORIES



OPTIONAL ACCESSORIES (SEE PG 72)

OPTIONAL ACCESSORIES (SEE PG 72) 01 08 28 29 63

OPTIONAL ACCESSORIES (SEE PG 72)

01 08 28 29 63

01 08 28 29 63



UNDERMOUNT

CODE No. ST340DU

CODE No.

ST460DU

CODE No.

ST460SU

0

0

0

O

0

 OPTIONAL ACCESSORIES (SEE PG 72)

 02
 07
 23
 24
 40
 41

OPTIONAL ACCESSORIES (SEE PG 72) 02 07 23 24 40 41

OPTIONAL ACCESSORIES (SEE PG 72) 02 07 23 24 40 41



LUGANO 340DU

LUGANO 460DU

LUGANO 460SU

OVERALL SINK SIZE L960MM X W440MM

OVERALL SINK SIZE L1160MM X W440MM

BOWL DEPTH S 190MM | L 210MM MIN CABINET SIZE

MIN CABINET SIZE

MIN CABINET SIZE

304 AINLESS STEEL

304 TAINLESS

STEEL

304 TAINLESS STEEL

OVERALL SINK SIZE

BOWL DEPTH 190MM | 190MM

ABEY

ABEY

ABEY

BOWL DEPTH 210MM

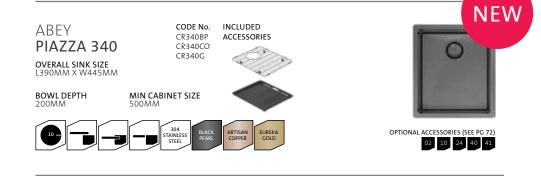
### PIAZZA RANGE

Our Piazza Finishes are achieved using a process called "Physical Vapor Deposition" (PVD). There are three stages to this process.

Firstly, the stainless steel used to manufacture the sinks surface is shot-peened to create a harder and more durable surface that is both scratch resistant and impact-resistant.

Once this is completed, a Titanium Oxide Coating is deposited on the surface of the sink as a pure metal coating. This process transfers the titanium at a molecule level providing an extremely hardwearing coloured layer. Lastly, a nano-resin layer of hydrophobic active substance provides a long lasting, ultra-thin, durable and easy-to-clean surface.





CR340DBP ACCESSORIES PIAZZA 340D CR340DCO CR340DG OVERALL SINK SIZE L758MM X W445MM BOWL DEPTH MIN CABINET SIZE 200MM | 200MM 800MM 304 EUREKA TAINIESS GOLD STEEL

CODE No.

INCLUDED

ABEY

ABEY

PIAZZA 500D

OVERALL SINK SIZE L889MM X W445MM BOWL DEPTH

200MM | 200MM



OPTIONAL ACCESSORIES (SEE PG 72) 02 10 24 40 41

CODE No. INCLUDED ABEY CR500BP PIAZZA 500 CR500CO CR500G OVERALL SINK SIZE L545MM X W445MM BOWL DEPTH MIN CABINET SIZE 200MM 600MM

ACCESSORIES

INCLUDED

ACCESSORIES

EUREKA GOLD



304 STAINLESS EUREKA GOLD ARTISAN STEEL

CODE No.

CR500DBP

CR500DCO

CR500DG

MIN CABINET SIZE

304

AINLES

STEE

1000MM



OPTIONAL ACCESSORIES (SEE PG 72)



0

OPTIONAL ACCESSORIES (SEE PG 72)

02 10 24 40 41

02 10 24 40 41



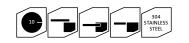




6







BOWL DEPTH MIN CABINET SIZE 200MM | 200MM 800MM

OVERALL SINK SIZE L758MM X W445MM

PIAZZA 340D

ABEY

304 STAINLESS STEEL

BOWL DEPTH 200MM | 200MM MIN CABINET SIZE 1000MM

L889MM X W445MM

OVERALL SINK SIZE

ABEY

PIAZZA 500D

CODE No. CR500D

INCLUDED ACCESSORIES

CODE No.

CR340D

INCLUDED

ACCESSORIES

CODE No.

CR540

INCLUDED

ACCESSORIES



BOWL DEPTH 200MM

OVERALL SINK SIZE L590MM X W445MM

PIAZZA 540

ABEY

304 TAINLESS STEEL

900MM

MIN CABINET SIZE

BOWL DEPTH 200MM

OVERALL SINK SIZE L770MM X W445MM

PIAZZA 720

ABEY

CODE No. INCLUDED CR720 ACCESSORIES MIN CABINET SIZE



OPTIONAL ACCESSORIES (SEE PG 72)

OPTIONAL ACCESSORIES (SEE PG 72) 02 10 24 40 41

OPTIONAL ACCESSORIES (SEE PG 72) 02 10 24 40 41

OPTIONAL ACCESSORIES (SEE PG 72)

02 10 24 40 41 56

02 10 24 40 41





BOWL DEPTH MIN CABINET SIZE 200MM 500MM

PIAZZA 340 OVERALL SINK SIZE L390MM X W445MM

ABEY

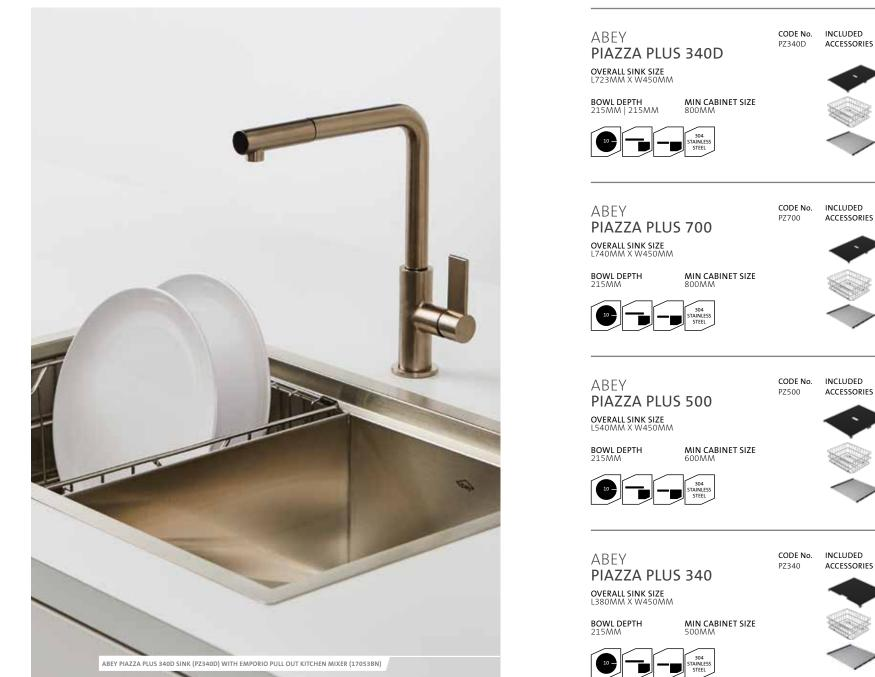
CODE No. INCLUDED CR340 ACCESSORIES



OPTIONAL ACCESSORIES (SEE PG 72)

02 10 24 40 41 56





INCLUDED ACCESSORIES OPTIONAL ACCESSORIES (SEE PG 72) CODE No. INCLUDED ACCESSORIES











OPTIONAL ACCESSORIES (SEE PG 72) 21 31 43



OPTIONAL ACCESSORIES (SEE PG 72)


21 31 43

OPTIONAL ACCESSORIES (SEE PG 72) 21 31 43

### ABEY 316 MARINE GRADE STAINLESS STEEL

An Alfresco area would not be complete without a Sink and Kitchen Mixer that can stand the elements. Abey has created a range of 316 Marine Grade Stainless Steel Sinks and Kitchen Mixers which are functional a swell as inspirational.

Marine Grade Stainless Steel 316, due to the presence of molybdenum, is considerably more resistant to corrosive environments than the standard 304 stainless you will find in many indoor kitchen sinks and tapware. Marine Grade 316 is appropriate and suitable for sea water environments, coastal and marine applications. Because of its greater resistance to oxidation, it is the only choice for an alfresco area.



#### CODE No. ABEY 316 STAINLESS STEEL FRA340 ALFRESCO SINK 340\* OVERALL SINK SIZE L380MM X W440MM BOWL DEPTH MIN CABINET SIZE 200MM 500MM OPTIONAL ACCESSORIES (SEE PG 72) 59 CODE No. ABEY 316 STAINLESS STEEL FRA540 ALFRESCO SINK 540\*

OVERALL SINK SIZE

BOWL DEPTH 220MM



MIN CABINET SIZE 700MM





OVERALL SINK SIZE

BOWL DEPTH MIN CABINET SIZE 230MM 8001/11





OPTIONAL ACCESSORIES (SEE PG 72)

OPTIONAL ACCESSORIES (SEE PG 72)

59



SCHOCK **316 STAINLESS STEEL** LAIOS **KITCHEN** 



4 STAR. 6.5L/MIN WELS REGISTRATION #T33135

MIXER

SCHOCK

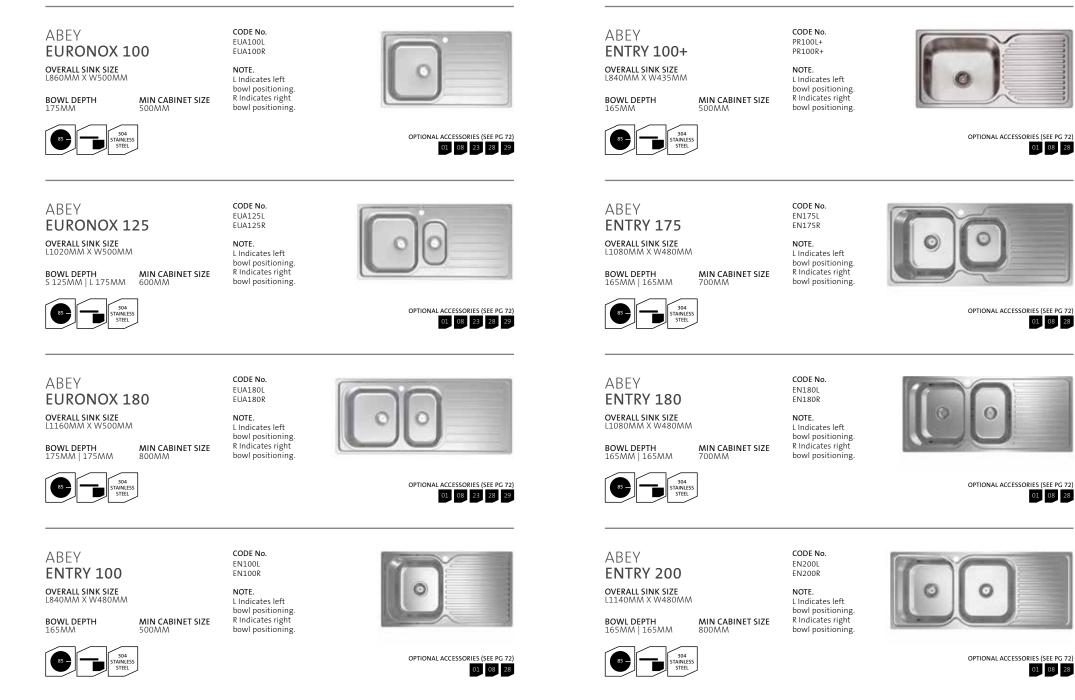
**KITCHEN** 



316 STAINLESS STEEL

LAIOS PULL OUT

\* Sink & Tapware Package available The information within this Kitchen Collection is current as of September 2019. For up-to-date information, please visit abey.com.au



The information within this Kitchen Collection is current as of September 2019. For up-to-date information, please visit abey.com.au

304 STAINLES STEEL

304 STAINLESS STEEL

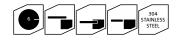


BOWL DEPTH MIN CABINET SIZE 203-217MM 1200MM

OVERALL SINK SIZE L1155MM X W145MM

ABEY PREPARATION ISLAND **CANALE SLIM PSA1200** 





BOWL DEPTH 203-217MM

OVERALL SINK SIZE L874MM X W145MM



MIN CABINET SIZE





PSA900



304 TAINLESS STEEL



CODE No PR6

OVERALL SINK SIZE 450MM ROUND BOWL DEPTH

MIN CABINET SIZE

CODE No. BS2

OVERALL SINK SIZE L370MM X W450MM

MIN CABINET SIZE

BOWL DEPTH 160MM



LAUNDRY SINKS | ABEY KITCHEN COLLECTION

52







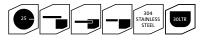
CODE No. LT100 LT100B (WITH OVERFLOW)







500MM



#### ABEY LAUNDRY THE LATROBE LT70



304

STAINI ESS

STEEL

CODE No. LT70 LT70A (WITH BYPASS) LT70B (WITH OVERFLOW) LT70C (WITH BYPASS & OVERFLOW)



MIN CABINET SIZE 800MM



ABEY LAUNDRY

ABEY LAUNDRY

THE DOUBLE

LT120

CODE No.

(WITH OVERFLOW)

OVERALL SINK SIZE L470MM X W450MM

MIN CABINET SIZE

BOWL DEPTH

250MM

500MM

CODE No.

OVERFLOW)

LT45D LT45DA (WITH BYPASS) LT45DB (WITH OVERFLOW) LT45DC (WITH BYPASS &

OVERALL SINK SIZE L860MM X W510MM

BOWL DEPTH 260MM | 260MM

MIN CABINET SIZE

304 STAINLESS STEEL

LT120 LT120B



ABEY THE LODDEN (PR45) WITH ARMANDO VICARIO PROVINCIAL PALAIS (PALAIS)

### ABEY LAUNDRY THE LODDEN PR45

304 STAINLESS

STEEL

ABEY LAUNDRY

NEW

THE LEICHARDT LTS45

304 STAINLESS STEEL

SCHOCK LAUNDRY

VIRTUS VN100XL

0

45LTR

45LTR

#### CODE No. PR45 PR45A (WITH BYPASS) PR45B (WITH OVERFLOW) PR45C (WITH BYPASS & OVERFLOW) OVERALL SINK SIZE

L600MM X W500MM BOWL DEPTH

MIN CABINET SIZE 700MM

250MM

CODE No.

LTS45A (WITH BYPASS) LTS45B (WITH OVERFLOW)

LTS45C (WITH BYPASS & OVERFLOW)

OVERALL SINK SIZE

MIN CABINET SIZE

CODE No. VN-100XLB ONYX

VN-100XLW ALPINA VN-100XLC CONCRETE

VN-100XLCR CROMA

CRISTALITEO"

OVERALL SINK SIZE L838MM X W530MM

MIN CABINET SIZE

BOWL DEPTH 240MM

900MM

BOWL DEPTH

250MM

500MM

L456MM X W522MM

LTS45

ABEY LAUNDRY THE LEICHARDT LT45

LT45A (WITH BYPASS) LT45B (WITH OVERFLOW) LT45C (WITH BYPASS & OVERFLOW)

CODE No

IT45

OVERALL SINK SIZE BOWL DEPTH 250MM

MIN CABINET SIZE 600MM





ABEY LAUNDRY THE LEICHARDT

CODE No. LTS45UX LTS45UB (WITH OVERFLOW)

LTS45UX

OVERALL SINK SIZE 1458MM X W509MM BOWL DEPTH 250MM MIN CABINET SIZE

600MM







CODE No. AL100 AL100A (WITH BYPASS) THE HUNTER AL100



L406MM X W466MM BOWL DEPTH 200MM MIN CABINET SIZE

OVERALL SINK SIZE





500MM

ABEY

LUA190T

Includes sink,

cutting board,

ABEY

LUA221T

Includes sink,

cutting board,

C

### ABEYPACKAGES

#### ABEY LUCIA 190 LUCIA 200 INSET, INSET, FLUSHMOUNT OR UNDERMOUNT FLUSHMOUNT OR UNDERMOUNT 0 $\odot$ C L608MM X W440MM L724MM X W440MM LUA190T5 LUA190T2 LUA200T LUA200T2 LUA200T5 Includes sink, cutting Includes sink, Includes sink, Includes sink, cutting Includes sink board, drainer tray cutting board, cutting board, board, drainer tray cutting board, drainer tray with with SK5 goose neck drainer tray with 2K1 drainer tray with with SK5 goose neck drainer tray with 2K1 3K1 pin lever mixer pull out mixer square neck mixer 3K1 pin lever mixer pull out mixer square neck mixer OR ABEY NEW LUCIA 221 **ALFRESCO 340** INSET, INSET, FLUSHMOUNT FLUSHMOUNT e OR UNDERMOUNT OR UNDERMOUNT 0 0 1769MM X W440MM L380MM X W440MM LUA221T2 LUA221T5 FRA340T FRA340T2 Includes sink, cutting Includes sink, Includes Sink, Includes Sink, board, drainer tray cutting board, Drainer Tray with 316 Drainer Tray with 316 drainer trav with with sk5 goose neck drainer tray with 2k1 Stainless Steel Mixer Stainless Steel Pull 3k1 pin lever mixer pull out mixer square neck mixer 517000 Out Mixer 517120 OR

#### ABEY ABEY NEW MONTEGO 360D INSET, FLUSHMOUNT OR UNDERMOUNT 0 $\mathbf{O}$ L775MM X W450MM MOA360DT MOA360DT4 MOA360DT2 MOA360DT3

Includes sink

cutting board,

drainer tray with 3K6 side

lever mixer

OR

Includes sink

cutting board

kitchen mixer

drainer tray with SK5-AV

1 OR

Includes sink, cutting board,

drainer tray with

3K4 goose neck side lever mixer

## **MONTEGO 420D**





INSET, FLUSHMOUNT OR UNDERMOUNT L775MM X W450MM

MOA420DT MOA420DT2 Includes sink Includes sink, cutting board, drainer tray with 3K2 side cutting board, drainer tray with 3K4 goose neck lever mixer side lever mixer

MOA420DT3 MOA420DT4 Includes sink Includes sink cutting board, cutting board, drainer tray with 3K6 side drainer tray with SK5-AV lever mixer kitchen mixer



ABFY **ALFRESCO 540** 

OR

Includes sink

cutting board,

drainer tray with side 3K2

lever mixer

100



517000

FRA540T FRA540T2 Includes Sink, Includes Sink, Drainer Tray with 316 Drainer Tray with 316 Stainless Steel Mixer Stainless Steel Pull

OR

Out Mixer 517120

INSET.

FLUSHMOUNT

OR UNDERMOUNT

L580MM X W440MM

517000

**ALFRESCO 700** 

ABFY

FRA700T FRA700T2 Includes Sink, Drainer Tray with 316 Stainless Steel Mixer

OR

Includes Sink, Drainer Tray with 316 Stainless Steel Pull Out Mixer 517120

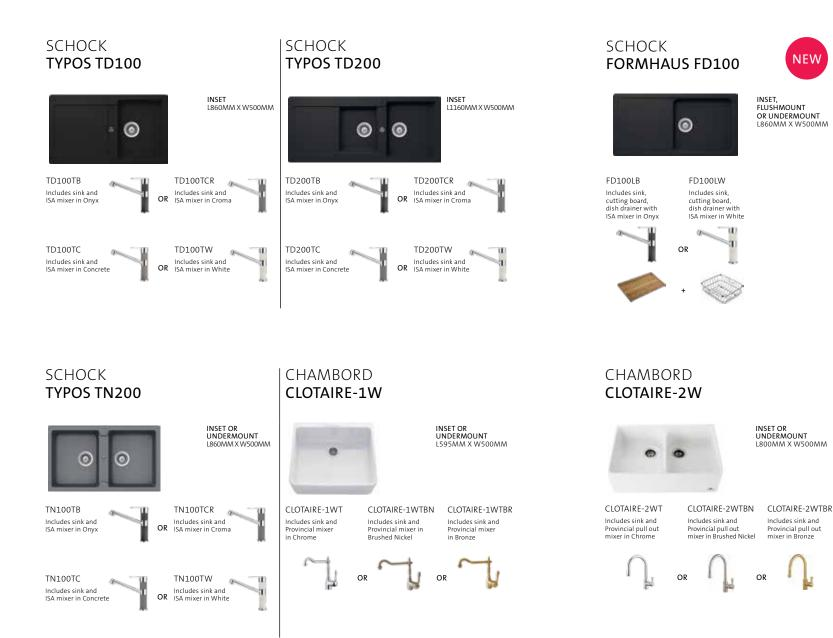
INSET.

FLUSHMOUNT

OR UNDERMOUNT

L740MM X W440MM

### ABEYPACKAGES



FORMHAUS FD200

SCHOCK

INSET, FLUSHMOUNT OR UNDERMOUNT L1160MM X W500MM

COMING SOON

NEW

FD200LB FD200LW Includes sink, Includes sink, cutting board, cutting board. dish drainer with dish drainer with ISA mixer in Onyx ISA mixer in White

CHAMBORD



0 0

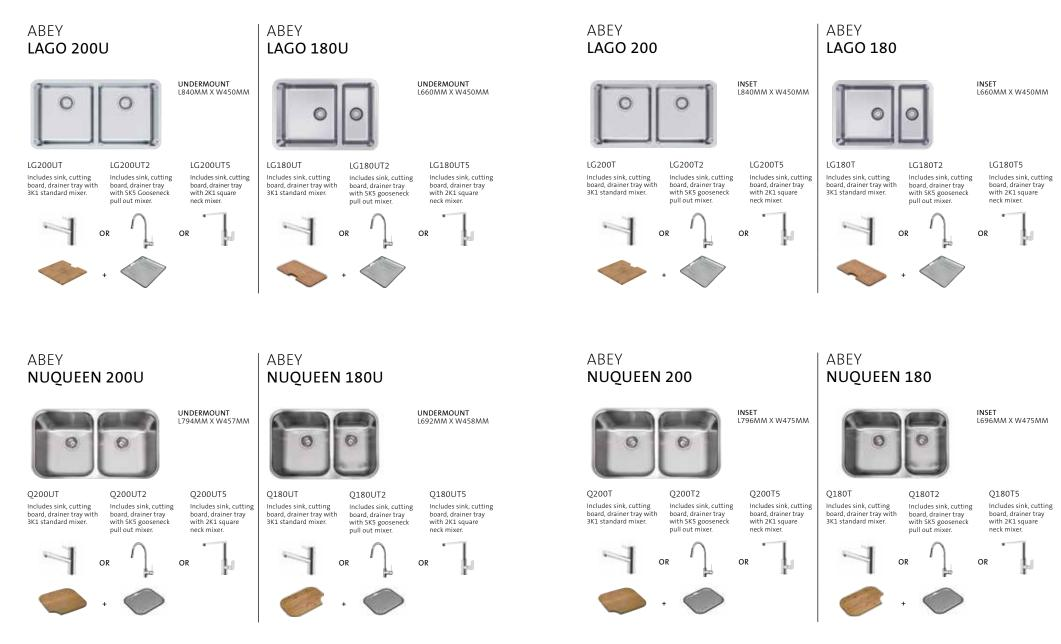


	11 U	NEW NSET OR NDERMOUNT 898MM X W660MM
CLOTAIRE-3WT Includes sink and Provincial pull out mixer in Chrome	CLOTAIRE-3WTBN Includes sink and Provincial pull out mixer in Brushed Nickel	CLOTAIRE-3WTBR Includes sink and Provincial pull out mixer in Bronze
N,		or N

The information within this Kitchen Collection is current as of September 2019. Rore information, please visit abey.com.aü he information within this Kitchen Collection is current as of September 2019. For up-to-date information, please visit abey.com.au

### **ABEY**PACKAGES

**Abey's** quality sink packages include our popular sink designs, your choice of kitchen mixer as well as a chopping board and drainer tray.



The information within this Kitchen Collection is current as of September 2019. For up-to-date information, please visit abey.com.au

The information within this Kitchen Collection is current as of September 2019. For up-to-date information, please visit abey.com.au

### **GESSI**COLLECTION

As a genuine Italian company, Gessi focuses on uncompromising craftsmanship, and a new style of living with designs that are to be experienced, not just admired. Everything Gessi creates, and every process involved in the creation, considers the environment in which we live in and the environment in which the product resides. This is one of the many reasons Gessi is actively sought after by architects, interior designers and creatives for not only their work space, but also their private residences, hotels and even yachts. Gessi is committed to designing innovatively using state-of-the-art technology, while also having a low environmental impact. They excel at creating sharp design and finishes, while using the highest quality material and meticulous Italian workmanship.





GESSI HAPPY PULL OUT

SINK MIXER 5 STAR FLOW RATE 6.0/L MIN WELS REGISTRATION #T32119 MADE IN ITALY



60061GB GLOSS BLACK 60061GW GLOSS WHITE 60061R GLOSS RED

CODE No.



MADE IN ITALY BRUSHED

NICKEL

BLACK

NEW

60003BNB BRUSHED NICKEL/ BLACK HANDLE

CODE NO.



OFFICINE 60053B BLACK/BRUSHED NICKEL PULL OUT 60053BMB BLACK METAL BRUSHED 60053COB COPPER BRUSHED **KITCHEN** MIXER 5 STAR FLOW RATE 5.0/L MIN WELS REGISTRATION #T32122 MADE IN ITALY BLACK BRUSHED BLACK BRUSHED COPPER CHROME NICKEL RUSHED NICKEL RUSHE CODF No. GESSI 20577 CHROME JUST 20577BN BRUSHED NICKEL PULL OUT **KITCHEN** MIXER 5 STAR FLOW RATE 6.0/L MIN WELS REGISTRATION #T31036 MADE IN ITALY BRUSHED CHROME NICKEL CODE NO. GESSI 00950 CHROME OXYGENE

CODE No. 60053 CHROME

60053BN BRUSHED NICKEL

GESSI CODE No. 60051 CHROME OFFICINE 60051BN BRUSHED NICKEL 60051B BLACK/BRUSHED NICKEL **KITCHEN** 60051BMB BLACK METAL BRUSHED 60051COB COPPER BRUSHED MIXER 4 STAR FLOW RATE 7.0/L MIN WELS REGISTRATION #T32110 MADE IN ITALY BLACK BLACK RUSHED COPPER CHROME NICKEL BRUSHED NICKEL RUSHE





**GESSI** OUADRO HI-TECH PULL OUT DUAL SPRAY MIXER 5 STAR FLOW RATE 5.0/L MIN

CHROM



WELS REGISTRATION #T30964 MADE IN ITALY



GESSI ROMANCE **KITCHEN** MIXER

NEW

GESSI

4 STAR FLOW RATE 7.5/I MIN WELS REGISTRATION #T30053 MADE IN ITALY



CODE No. 08744 CHROME 08744BN BRUSHED NICKEL 08744BR BRONZE

HI-TECH PULL OUT

DUAL SPRAY

5 STAR FLOW RATE 5.0/L MIN

WELS REGISTRATION #T30965

MIXER


MADE IN ITALY

CHROME











### A R M A N D O V I C A R I O C O L L E C T I O N

Located in Gozzano, Italy, **Armando Vicario** are renowned for their modern design and high-quality kitchen tapware. Their products have been selling for over 40 years, and have consistently used professionalism, experience and constant engagement to produce high-quality taps for a modern design and reliable "Made in Italy" mark. Sleek, simple and stylish — the Armando Vicario range displays European elegance that is designed to last and to impress.

Their well-articulated product range starts from modern single lever mixers in a young and functional design, to the most classic old time pieces.



MADE IN



CODE No. ARMANDO TINK CHROME TINK-BN BRUSHED NICKEL VICARIO TINK-BG BRUSHED GOLD TINK TINK-W WHITE NEW TINK-B BLACK 4 STAR FLOW RATE 6.5/L MIN CHROME WELS REGISTRATION #T10578 FINISHES WELS REGISTRATION #T10578(V) MADE IN ITALY BRUSHE BLACK HROA NICKEL GOLD



CODE No. TINKD CHROME TINKD-BN BRUSHED NICKEL TINKD-BG BRUSHED GOLD TINK D-W WHITE TINK D-B BLACK









4 STAR FLOW RATE 7.5/L MIN CHROME WELS REGISTRATION #T25594 FINISHES WELS REGISTRATION #T25594(V) MADE IN ITALY



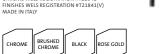


CHROME

LUZ-1 CHROME VICARIO LUZ-1BC BRUSHED CHROME LUZ-1B BLACK LUZ-1RG ROSE GOLD PULL OUT

CHROME WELS REGISTRATION #T21841

CODE No.





#### CODF No. ARMANDO VICARIO SINGLE LEVER

2050C CHROME 2050BN BRUSHED NICKEL 2050BR BRONZE

#### **KITCHEN MIXER** 4 STAR FLOW RATE 7.5/L MIN

WELS REGISTRATION #T25595 FINISHES WELS REGISTRATION #T25595(V) MADE IN ITALY



CODE No. ARMANDO 400160 CHROME 400160BN BRUSHED NICKEL 400160BR BRONZE VICARIO PROVINCIAL **EXPOSED** 



RRUSHED CHROME BRONZE NICKEL



400073 CHROME 400073BN BRUSHED NICKEL 400073BR BRONZE

FINISHES WELS REGISTRATION #T32658(V) MADE IN ITALY



VICARIO PROVINCIAL PALAIS

ARMANDO

4 STAR FLOW RATE 7.5/L MIN CHROME WELS REGISTRATION #T25199 FINISHES WELS REGISTRATION #T25199(V) MADE IN ITALY





ARMANDO VICARIO PROVINCIAL SINGLE LEVER **KITCHEN MIXER** 

CODE No. 400674 CHROME 400674BR BRONZE 400674BN BRUSHED NICKEL

CODE No. PALAIS CHROME PALAIS-BN BRUSHED NICKEL

PALAIS-BR BRONZE

WITH PULL OUT 5 STAR FLOW RATE, 6.0L/MIN CHROME WELS REGISTRATION #T31039 FINISHES WELS REGISTRATION #T31039(V) MADE IN ITALY



## GARETHASHTONCOLLECTION

Gareth Ashton captures the essence of global design. Its range is built on the latest technologies, practices and solutions in the industry to ensure their customer a pleasurable kitchen experience with modern tapware. Using their unique heritage of innovation, Gareth Ashton continues to bring contemporary style into the homes and spaces of Australia. Today, Gareth Ashton offers not only kitchen tapware solutions, but also a complete bathroom look with toilets, basins, baths, showers and accessories.

They use a contemporary design of minimalism, sleek lines and a combination of organic and angular shapes - Gareth Ashton is, and always will be, a perfect addition to any modern kitchen space.





CODE No. GARETH 3K5 CHROME ASHTON LUCIA 3K5 (SPRING COIL PULL DOWN) 5 STAR FLOW RATE 5.0/L MIN WELS REGISTRATION #T17044 CHROME

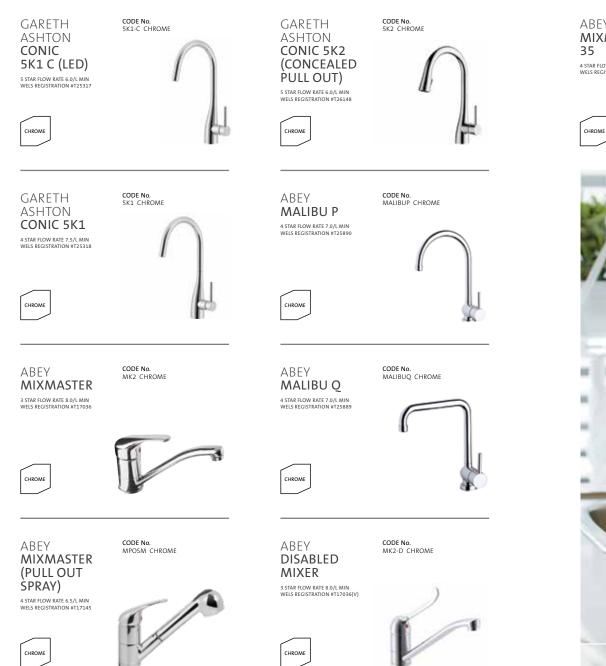
GARETH

SPRAY)

CHROME

## CODE No. SK5 CHROME ASHTON LUCIA SK5 (PULL OUT 5 STAR FLOW RATE 6 0/L MIN WELS REGISTRATION #T25835





ABEY MIXMASTER 35

4 STAR FLOW RATE 7.5/L MIN WELS REGISTRATION #T17035



CODE No. MK1 CHROME



## ACCESSORIES

DR006 STAINLESS STEEL DISH RACK



DR007 STAINLESS STEEL DISH RACK



DTA23 SCHOCK DRAIN TRAY



DTA08 DRAIN TRAY



CNA-5-388 CONCERTINA 5 SECTION



ADT1 STAINLESS STEEL DRAIN TRAY



DTA16 STAINLESS STEEL DRAIN TRAY



1CIVQ





DT-05

1TRE B\_FAST CUTTING BOARD





SLCB SLIDING BAMBOO CUTTING BOARD



1TOF29 CUTTING BOARD WITH MAGNETS



CBB390 CUTTING BOARD



CBB220 CUTTING BOARD

The information within this Kitchen Collection is current as of September 2019. For up-to-date information, please visit abey.com.au



AQCB BAMBOO CUTTING BOARD



SBCB CUTTING BOARD



CBB210PZ BAMBOO CUTTING BOARD



CBB245 BAMBOO SMALL CUTTING BOARD



629064 BLACK GLASS CHOPPING BOARD



1VSOF STAINLESS STEEL DRAINER



1VOF STAINLESS STEEL COLANDER



COA29 COLANDER



CBB386S CUTTING BOARD



CBB368 LARGE BAMBOO CUTTING BOARD



629371RG TRIM KIT ROSE GOLD



629371BN TRIM KIT BRUSHED NICKEL



629373RG TRIM KIT ROSE GOLD



629373BN TRIM KIT BRUSHED NICKEL



629018 EASY CARE CLEANING KIT



629019







629320RG/629320BN TRIM KIT ROSE GOLD/BRUSHED NICKEL



DRAIN GRID

55





EASY CARE BRIGHTENER (SUITABLE FOR WHITE SINKS)



629309RG/629309BN TRIM KIT ROSE GOLD/BRUSHED NICKEL









DTA18-316 ALFRESCO DRAIN TRAY



The information within this Kitchen Collection is current as of September 2019. For up-to-date information, please visit abey.com.au

PRO CARE SET (SUITABLE FOR CRISTADUR SINKS)



629099

CBB328 BAMBOO CUTTING BOARD







COA-53 STAINLESS STEEL COLANDER



CBFR182 UNIVERSAL 3 PIECE CUTTING BOARD



#### VICTORIA

Abey Head Office 57–81 Abey Rd Cobblebank Ph: 03 9747 7777 Selection Gallery 335 Ferrars St Albert Park Ph: 03 8696 4000

#### NEW SOUTH WALES

Selection Gallery 1E Danks St Waterloo Ph: 02 8572 8500

#### QUEENSLAND

Office 33–35 Blue Eagle Dr Meadowbrook Ph: 07 3440 5500 Selection Gallery

### 94 Petrie Tce Brisbane

Ph: 07 3369 4777

#### NORTHERN TERRITORY Ph: 1800 809 143

#### SOUTH AUSTRALIA Ph: 1800 809 143

TASMANIA Ph: 1800 809 143

#### WESTERN AUSTRALIA

Selection Gallery 12 Sundercombe St Osborne Park Ph: 08 9208 4500

APRIL 2020



The information within this Kitchen Collection is current as of April 2020. For up-to-date information, please visit **abey.com.au**. Abey recommends sink cut outs to only be undertaken with the actual physical product as a guide.

#### INFORMATIONABEY

Abey's Selection Galleries specialise in showcasing the latest trends and designs from Italy. With a large range on offer, you can create a Kitchen that is tailored to your taste whilst displaying the latest in European styling. With a qualified design team to assist you, immerse yourself in the selection process at one of our galleries today.